CFISD budget BASICS



A guide to understanding the budget



WHERE DOES THE money COME FROM?

Local/other

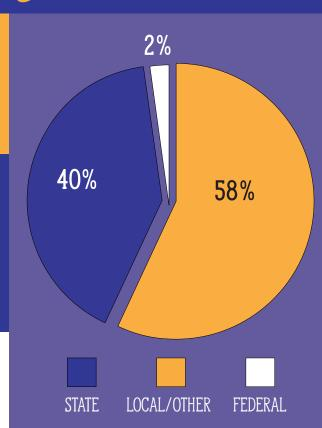
Property taxes paid by homeowners and businesses make up the majority of revenue CFISD receives, or about 57.85% of CFISD's operating budget revenue. Property values are determined by the Harris County Appraisal District (HCAD).

State

Texas school districts receive funding from the Texas Education Agency (TEA) based primarily on student attendance. State revenue makes up the difference between total revenue earned and local tax revenue. About 39.59% of CFISD's operating budget revenue comes from the state, but the state's share has been decreasing due to CFISD's increasing property values. The funding formula is set in statute.

Federal

Federal revenues are directed toward reimbursements only and make up 2.56% of the operating budget revenue.



HOW MUCH DOES THE DISTRICT GET?

The district is funded using a formula that is set in statute and based on the number of students enrolled, student demographics, attendance and the school's participation in special programs.

The district funding formula includes:

- Basic allotment The basic allotment is \$6,160 per student and does <u>not</u> include an inflation factor.
- Average daily attendance (ADA) the average number of students who come to class on any given day.
- Weighted-student units student populations that need more educational resources including those classified as at-risk, economically disadvantaged, bilingual, special education, gifted and talented, career and technical education and dyslexia.

Student attendance is important!

When students come to class, they not only increase their learning opportunities, they also increase their district's state funding for the year.



Suppose the district has a 1% decrease in average daily attendance for the school year. That would earn the district approximately \$7.5 million less in state funding. If the district increased its average daily attendance .005%, the district's state funding would increase by approximately \$3.7 million, which is almost enough to hire 52 teachers.

WHAT IS THE tax IMPACT?



CFISD offers a 20% optional homestead exemption. In addition, a state homestead exemption reduces a home's taxable value by \$100,000. Therefore, the taxable value of an average home in CFISD (about \$350,000) would decrease by \$170,000.



The optional homestead exemption in CFISD results in a reduction of \$7.5 billion in taxable value, and the district's property tax revenue incurs a loss of \$81 million.

CFISD approves lowest tax rate in 37 years



School taxes, by the glass


Local property taxes fill the glass first, and the state fills in any space that is left.



If property values increase, the state's portion gets smaller.



HOW IS THE money SPENT? 2.01% **Technology** 3.97% 63.32% **Transportation** 5.95% Instruction **Nutrition** 2222 A0123456789Z WASHIN TON.D.O



8.2% Facilities

4.52% Campus Leadership

4.13% Counseling

1.72%
District
Leadership
Extracurricular

Instructional

1.19% Safety

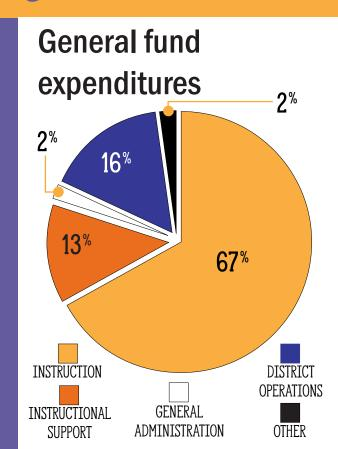
Support

HOW IS THE MONEY budgeted?



The general fund accounts for the district's operating budget and supports the district's daily operations and is broken down into the following main funding areas:

- Instruction: basic instruction, library and media services, and professional development.
- Instructional support: instructional leadership, school leadership, guidance and counseling, social work services, health services, and co-curricular activities.
- **General administration:** costs primarily associated with administrative operations of the district.
- **District operations:** student transportation, facilities maintenance, security and data processing services.
- Other: community services, construction, payments to fiscal agents SSA, payments to JJAEP and Harris County appraisal fees.



WHERE CAN I GET MORE information ON THE CFISD BUDGET?

CFISD is your public school district, and you have access to clear and detailed information about the budget process and how your tax dollars are allocated and spent. You can go online to access:

- · budget information
- Annual Financial Management Report
- Annual Comprehensive Financial Report
- debt information
- financial presentations
- tax information
- CFISD check register

Visit the *CFISD Financial Transparency* webpage at <u>www.cfisd.net/transparency</u>.



