

# PROPOSED BUDGET 2021-2022 AND ESSER II & III SPENDING PLANS



### COVID-19 COSTS AND FEDERAL FUNDING OPTIONS

#### COVID-19 BUDGET UPDATE 2020-2021

DESCRIPTION	GENERAL FUND	FOOD SERVICE	BOND FUNDS	TOTAL
Payroll*	\$24,590,579	\$520,103	\$0	\$25,110,682
Non-Payroll*	23,548,223	51,472	44,797,005	68,396,700
<b>Lost Revenues*</b>	14,750,679	7,030,241	8,170,196	29,951,116
Total	\$62,889,481	\$7,601,816	\$52,967,201	\$123,458,498

\*As of May 31, 2021



#### FEDERAL FUNDING OPTIONS

FEDERAL FUNDING SOURCE	SPENDING TIMELINE	CFISD ELIGIBLE AMOUNT	AMOUNT RECEIVED
ESSER I	3/13/20 – 9/30/22	\$17.7M	\$0*
ESSER II	3/13/20 – 9/30/23	\$84.3M	<b>\$0</b>
ESSER III	3/13/20 – 9/30/24	\$189.2M 2/3 - \$126.1 1/3 - \$63.1	<b>\$0</b>
CRF	3/1/20 – 5/20/20	\$15.9M	\$7,047,807
CRF – PPRP	5/21/20 – 1/31/21	\$19.1M	<b>\$0</b>
CARES – PRF	N/A	\$742,474	\$742,474
FEMA	3/13/20 – disaster ends	?	\$0





# ESSER II & III SPENDING PLANS

# ESSER III Funding Requirements

- Must expend a minimum of 20% on the following:
  - ✓ Evidenced-based interventions, such as summer learning, extended day and comprehensive after-school programs or extended school year programs; and
  - ✓ Ensure interventions respond to students' academic, social, and emotional needs and address disproportionate impact of coronavirus on Title I, homeless, and foster care student populations.
- Engage stakeholders and provide the opportunity for the public to provide input in the development of the plan.
  - ✓ Students, families, campus and district administrators (including special education administrators), teachers, principals, school leaders, other educators, campus staff, disability organizations, and representatives of interests of English Language Learners.

#### **CONSIDERATIONS FOR USE OF ESSER II & III**

ONE-TIME FUNDS – NON-RECURRING DOLLARS OF FUNDS IS SEPTEMBER 30, 2024

MAY CONSIDER PRE-AWARD COSTS

HOLD-HARMLESS NO LONGER AVAILABLE AFTER THE 2020-2021 SCHOOL YEAR

MAY USE TO
SUPPLANT EXISTING
SPENDING

MAINTENANCE OF EQUITY REQUIREMENTS



# Allowable Uses of ESSER III and ESSER IIII Funding

- Flexibility within 20 allowable activities, such as:
  - ✓ Any allowable activities under ESEA, IDEA, Adult Education and Family Literacy Act, McKinney-Vento Homeless Assistance Act or Perkins Act
  - **✓ Addressing learning loss**
  - ✓ Activities necessary to maintain operation of and continuity of services
  - **✓** Retention of staff
  - ✓ Professional development
  - ✓ Mental health interventions and support
  - **✓ Sanitization supplies**
  - ✓ Technology (hardware, software and connectivity)
  - ✓ Facility upgrades to reduce risk of virus transmission (HVAC)

#### **ESSER STAKEHOLDER INPUT**

#### **Stakeholder Survey Posted on District Website for Public Input**

• Emailed to all stakeholders: employees, parents, and community members

#### **Met with Stakeholder Groups**

- Board of Trustees
- Principals
- Curriculum and Instruction
- Counseling
- Psychological Services
- Community Leadership Committee
- Teacher Organizations
- District Education Improvement Council
- Lead Safely Committee
- District Leadership Team
- Special Education Advisory Parent Group





#### Stakeholder Input on Allowable Uses of ESSER III Funds

In March 2021, the American Rescue Plan Act, also known as the ARP Act, was signed into law, dedicating funds for K-12 schools through the Elementary and Secondary School Education Relief (ESSER) III funds. As a result, CFISD is eligible to receive one-time federal funds through the ESSER III program to be spent prior to September 30, 2024 to address expenses and learning loss associated with the COVID-19 pandemic. CFISD is seeking input on how to utilize the funds to best meet the needs of CFISD students and families. The list of allowable areas of need are listed below.

Name	
First Name	Last Name
Email Address*	
Please select your role (Che	eck all that apply).*
☐ Student	
☐ Parent	
<ul> <li>Community Member</li> </ul>	
☐ CFISD Employee	
<ul> <li>CFISD Teacher</li> </ul>	
<ul> <li>CFISD School Administrat</li> </ul>	or
<ul> <li>CFISD District Administrat</li> </ul>	or
	NAACP, MALDEF, Disability Rights Texas, etc.)
<ul> <li>Stakeholder representing</li> </ul>	the interests of: Children with Disabilities; English Learners; Children Experiencing
Homelessness; Children in Fo	oster Care; Migratory Students; Children who are Incarcerated; Other Underserved
Students	

Below is a list of allowable uses of funds. Please mark each area using the following scale:

Addressing student learning loss (i.e. afterschool programs, summer school, tutoring) among students, including low-income students, students with disabilities, English learners, racial and ethnic minorities, students experiencing homelessness, and children in foster care\*

Prior costs associated with activities that were necessary to maintain operation of and continuity of services throughout the pandemic (i.e. delivery of instructional materials to homes, purchase of plexiglass desk shields, PPE and sanitization supplies, WIFI services for remote learning)\*

Mental health interventions and support\*

Retention of staff (i.e. one-time stipend)\*

Professional development for staff to address learning loss\*

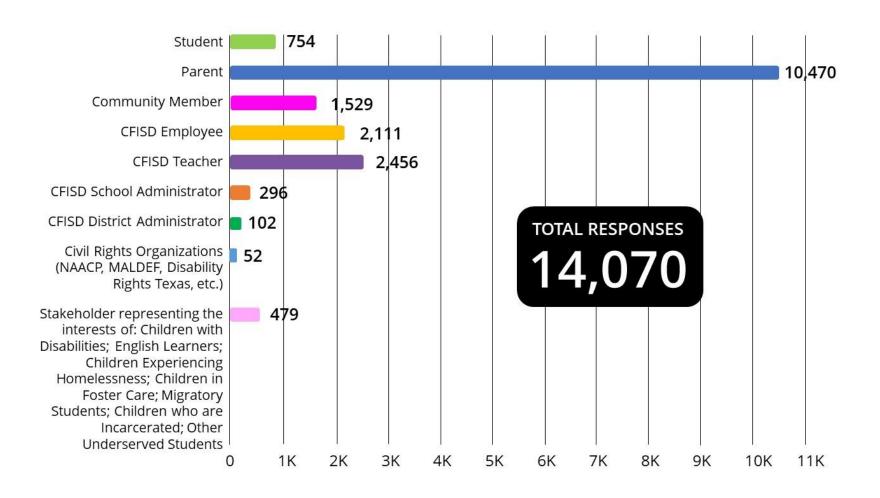
Purchasing supplies to sanitize and clean facilities and buses\*

Technology (hardware, software and internet connectivity)\*

Maintenance, repair, replacement and upgrade projects to improve indoor air quality (i.e. filtration and purification of air)\*



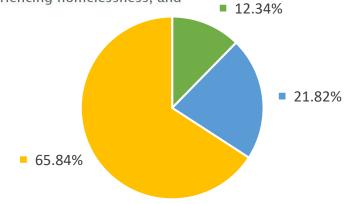
#### **ESSER STAKEHOLDER INPUT**



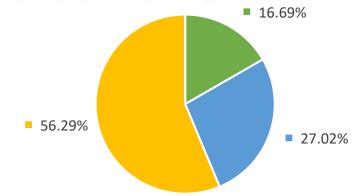


#### **ESSER STAKEHOLDER INPUT**

Addressing student learning loss (i.e. afterschool programs, summer school, tutoring) among students, including low-income students, students with disabilities, English learners, racial and ethnic minorities, students experiencing homelessness, and children in foster care

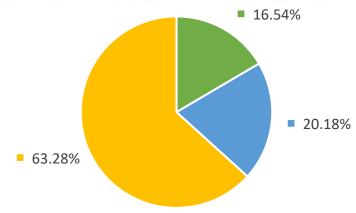


Technology (hardware, software and internet connectivity)

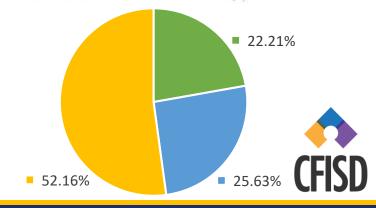








#### Mental health interventions and support



#### **NEXT STEPS**

Present 2021-2022
Budget to Board of
Trustees for Approval
on Thursday,
June 24, 2021

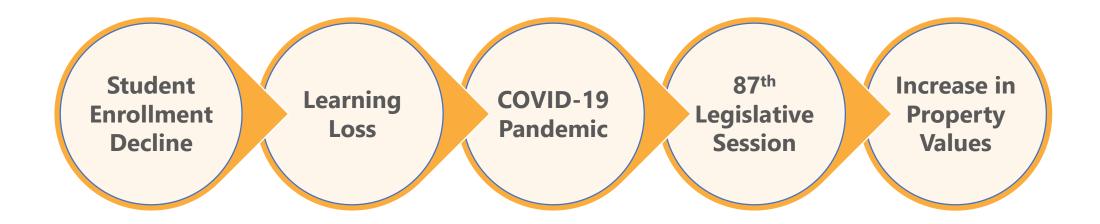
Submit ESSER III Grant Application to TEA by July 27, 2021 Submit ESSER II Grant Application to TEA by September 2, 2021





## PROPOSED BUDGET 2021-2022

#### FACTORS INFLUENCING BUDGET PROCESS





#### **BUDGET GOALS**



Preserve Quality of Instruction and Services



**Retain and Recruit Quality Staff** 



**Prioritize Student and Staff Safety** 



Protect District's Operational Infrastructure



#### HB 1525 (HOUSE BILL 3 CLEAN-UP)

**Prohibits** Creates **Districts from** Reimbursement **Restores Gifted Modifies Fast-**Levying M&O **Program for** and Talented Growth **Tax Rate to Pay Winter Storm Allotment Allotment** Debt Uri **Establishes 3 Creates Grant Prohibits Specifies Districts from Funding Tiers Programs from** Teacher for Career and Commissioner's **Reducing Salary** Incentive **Technology ESSER Funding Allotment** Increases Allotment **Provided in Compensation** 2019-2020 is TRS Eligible



#### **COST OF BUDGET CONSIDERATIONS**

**Net Increase in TRS, Software, Consultants, etc.** 

DESCRIPTION	AMOUNT (MILLIONS)
Salary Increase of 5% on Greater of Midpoint or Base and Increase in Teacher Starting Salary to \$58,500	\$41.2
\$1,000 Stipend for Hourly and Paraprofessional employees	\$6.2
Hotspot Wi-Fi & Amazon Web Services	\$4.0

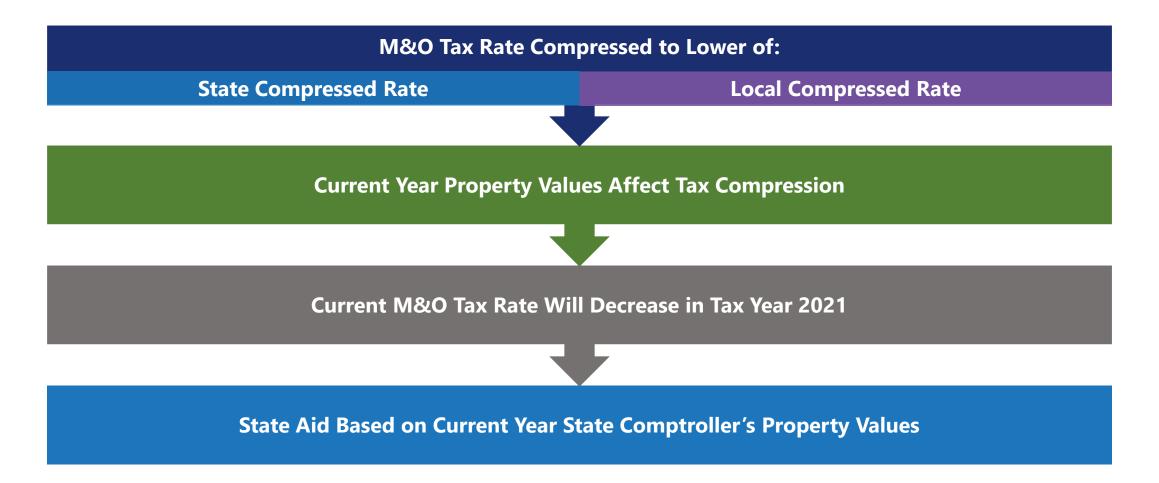


#### **CFISD TEACHER SALARY COMPARISON**

FISCAL YEAR	0-YEAR SALARY		10-YEAR SALARY		
2021-2022	\$58,500	\$61,349	\$64,425	\$66,276	\$69,708
2020-2021	\$56,000	\$58,985	\$61,710	\$63,682	\$67,126



#### PROPERTY VALUES AND TAX COMPRESSION





#### OTHER BUDGET CONSIDERATIONS

Available Federal Funding



Recoding of
Costs AFTER
Receipt of
Notice of
Grant
Award



Fill All
Positions
and Spend
All Funds



Healthy Fund Balance



#### **GENERAL FUND REVENUES 2021-2022**

SOURCE	PROPOSED BUDGET	PERCENT
<b>Local Revenues</b>	\$563,251,591	56.45%
<b>State Revenues</b>	414,378,331	41.53%
<b>Federal Revenues</b>	20,000,000	2.00%
<b>Other Sources</b>	200,000	0.02%
Total	\$997,829,922	100.00%



OBJECT	PROPOSED BUDGET	PERCENT
<b>Payroll Costs</b>	\$972,834,399	89.56%
<b>Contracted Services</b>	65,399,687	6.02%
Supplies & Materials	30,952,023	2.85%
Other Operating	16,151,233	1.49%
<b>Capital Outlay</b>	954,556	0.08%
Total*	\$1,086,291,898	100.00%
<b>Surplus (Deficit)</b>	(\$88,461,976)	

<sup>\*</sup>Includes \$12.8M in accelerated instruction [TEC 29.081(b-1)]



FUNCTION	PROPOSED BUDGET	PERCENT
Instruction	\$707,951,346	65.17%
Instructional Resources & Media	8,857,641	0.81%
<b>C&amp;I Staff Development</b>	13,531,114	1.25%
Instructional Leadership	9,050,174	0.83%
School Leadership	54,109,379	4.98%
<b>Guidance &amp; Counseling</b>	43,566,394	4.01%
Social Work Services	1,375,217	0.13%

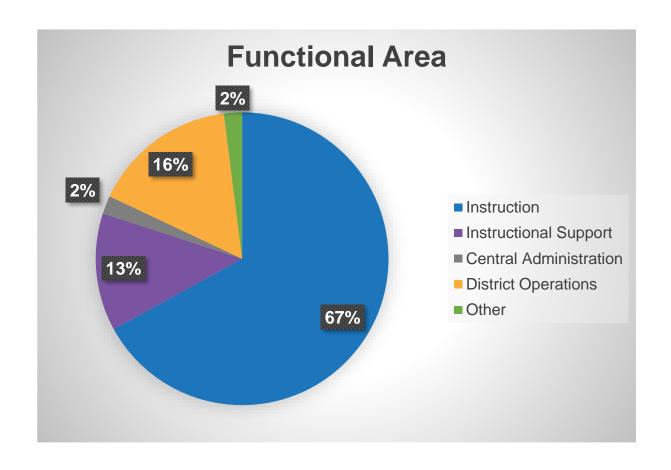


FUNCTION	PROPOSED BUDGET	PERCENT
Health Services	\$12,748,445	1.17%
<b>Student Transportation</b>	45,299,358	4.17%
Co/Extracurricular Activities	22,831,061	2.10%
<b>General Administration</b>	19,966,395	1.84%
Plant Maintenance & Operations	94,920,111	8.74%
<b>Security &amp; Monitoring Services</b>	13,664,127	1.26%
<b>Data Processing Services</b>	21,626,785	1.99%



FUNCTION	PROPOSED BUDGET	PERCENT
<b>Community Services</b>	\$9,092,126	0.84%
Facilities Acquisition & Construction	335,000	0.03%
Payments to Fiscal Agents SSA	1,666,600	0.15%
Payments to JJAEP	55,000	0.01%
Other Intergovernmental Charges	5,645,625	0.52%
Total	\$1,086,291,898	100.00%







#### **DEBT SERVICE FUND BUDGET 2021-2022**

DESCRIPTION	PROPOSED BUDGET	
Revenues:		
Local	\$245,753,947	
State	3,095,982	
Federal	422,160	
<b>Total Revenues</b>	\$249,272,089	
<b>Expenditures:</b>		
<b>Debt Service</b>	249,272,089	
<b>Total Expenditures</b>	\$249,272,089	



#### FOOD SERVICE FUND BUDGET 2021-2022

DESCRIPTION	PROPOSED BUDGET
Revenues:	
Local	\$16,714,712
State	274,677
Federal	64,547,740
<b>Total Revenues</b>	\$81,537,129
<b>Expenditures:</b>	
Food Service	80,519,844
<b>Maintenance &amp; Operations</b>	1,017,285
<b>Total Expenditures</b>	\$81,537,129



#### HISTORY OF PROPERTY TAX RATES







#### ESTIMATED, PROPOSED TAX RATES 2021-2022

DESCRIPTION	TAX RATE
<b>Maintenance &amp; Operations</b>	\$0.9256
Interest & Sinking	0.4100
Total*	\$1.3356



<sup>\*</sup>Estimate is based on preliminary values and reflects a decrease of \$0.0199 from current total tax rate

### QUESTIONS?

